TECHNICAL REPORT OF ENERGY AUDIT



Submitted to

S. A. ENGINEERING COLLEGE (AUTONOMOUS), THIRUVERKADU, CHENNAI - 600 077, TAMILNADU.

Date of Audit: 27.10.2022
Submitted by













NATURE SCIENCE FOUNDATION

(A Unique Research and Development Centre for Society Improvement)
ISO QMS (9001:2015), EMS (14001:2015), OHSMS (45001:2018) & EnMS
(50001:2018) Certified and MSME Registered Organization

2669, LIG-II, Gandhi Managar, Peelamedu Coimbatore - 641 004, Tamil Nadu, India.

Phone: 0422 2510006, Mobile: 9566777255, 9566777258 Email: director@nsfonline.org.in, directornsf@gmail.com

Contents

S.No.	Details of Reports	Page No
1.	Introduction	1
2	Need for an Energy Audit	2
3.	Aims and Objectives of an Energy Audit	3
4.	Benefits of an Energy Audit	4
5.	Procedures followed in an Energy Audit	5
6.	Types of Energy Audit	6
6.1.	Preliminary Energy Audit Methodology	6
6.2.	Detailed Energy Audit Methodology	6
6.3.	Potential and Magnitude of Energy Audit	6
6.4.	Comprehensive Energy Audit	7
7.	Carbon footprint by measuring Carbon dioxide level in the	8
	Campus	
8.	Energy Audit Process	11
8.1.	Steps involved in an Energy Audit	11
8.2.	Systems studied during the Energy Audit	12
8.3.	Planning and organizing the Energy Audit	12
8.4.	Walk-through Audit Process	12
8.5.	Macro Data collection and observation	12
8.6.	Measurements in the Energy Audit process	12
9.	About the Institution	13
10.	Audit Details	16
11.	Observations of the Energy Audit	17
11.1.	Facilities visited during the Energy Audit	17
11.2.	Systems Studied during the Energy Audit	17
11.3.	Energy Consumption and Cost Profile	17
11.4.	Power supply Equipment and Major Load	19
11.5.	Quantitative and Qualitative Measurement	23
11.6.	Measurement of Carbon dioxide level in the Campus	26
11.7.	Ways to reduce Carbon Footprint	27
11.8	Light Intensity Measurement	28
12.	Best Practices followed in the Organization	31
13.	Recommendations for improving the energy efficiency and	34
	energy conservation in the Organization	
14.	Recommendations on Carbon Footprint in the Organization	35
15.	Conclusions	35
16.	Acknowledgement	36
17.	References	36
18.	Certificates of Nature Science Foundation	38
19.	Certificates of Energy Auditors	49

1. Introduction

An energy audit is a survey in which the study of energy flows for the purpose of conservation is examined at an organization. It refers to a technique or system that seeks to reduce the amount of energy used in the Organization without impacting the output. The audit includes suggestions of alternative means and methods for achieving energy savings to a greater extend. Conventionally, electrical energy is generated by means of fossil fuels, hydraulic and wind. The availability of fossil fuels and their depletion rate, insist the need for alternate energy systems and conservation of electric energy. In general, the primary objective of an energy auditing and management of energy consumption is to offer goods or services at the lowest possible cost and with the least amount of environmental impact (Backlund and Thollander, 2015). The need for an energy audit is to identify the savings potential and cost reducing methods, understand the ways in which fuel is used, where, the waste occurs and find the scope for improvement.

An energy audit is proposed and conducted to ensure that energy saving practices are implemented and followed in Educational Institutions and Industrial sectors in a sustainable way. Preparation and completion of a questionnaire, physical examination of the campus, observation and examination of documentation, key person interviews, data analysis, measurements and suggestions are all part of the audit process. Energy audit involves several facts including energy savings potential, energy management, finding alternatives, etc. (Cabrera *et al.*, 2010) With these facts in mind, the audit's specific objectives are to assess the competence of the sustainability management and control system, as well as the departments' compliance with applicable rules, policies, and standards. It has the potential to have a significant influence on the organization's operational cost as well as the environmental impact (Singh *et al.*, 2012).

Energy Conservation Building Code (ECBC) is established in the year 2017 which provides minimum requirements for the energy-efficient design and construction of buildings across India. It also provides two additional sets of incremental requirements for buildings to achieve enhanced levels of energy efficiency that go beyond the minimum requirements. Bureau of Energy Efficiency (BEE) came into force in 2002 towards implementation of energy saving practices in an organization. Energy-efficiency labels are information affixed to manufactured products and usually communicate the product energy performance (Ingle, 2014). BEE has developed a scheme for energy efficiency labelling of buildings coinciding with the star ratings of the building at accelerating energy efficiency activities. BEE Star Rating Scheme is based on actual performance of the building as well as equipment in terms of specific energy usage termed as 'Energy Performance Indicator' by means of star ratings labelled items used which will be useful for energy savings in a sustainable manner (Mishraand and Patel, 2016).

Energy audit programme provide aid in maintaining a focus on energy price variations, energy supply availability and efficiency, determining an appropriate energy mix, identifying energy-saving technology, retrofitting for energy-saving equipment and so on. In general, an energy audit process dealt with the driving conservation concepts into reality by giving technically possible solutions within a specified time

limit while also considering the economic and other organizational issues (Asnani and Bhawana, 2015). It also dealt with the uncover ways to cut operating expenses or reduce energy use per unit of production in terms of savings. It serves as a "benchmark" (reference point) for managing energy in the organization for planning more energy-efficient use across the board (Cabrera *et al.*, 2010).

2. Need for an Energy Audit

In an organization, the top three operating expenses are energy labour and materials. Relating the manageability of the cost or potential cost savings in each of the above components, energy management is found to be the top ranker, and thus energy management constitutes the essential part in reducing the cost. Energy Audit helps in understanding the ways energy and fuel are being used in any organization, and identifies the areas where wastes occur and the scope for improvement exists. The Energy Audit gives a positive orientation to the energy cost reduction, preventive maintenance quality control programmes and will help to keep focus on variations which occur in the energy costs, availability, and reliability of supply of energy. The main objective of Energy Audit is to find ways to reduce energy consumption per unit of product output. The Energy Audit provides a "bench-mark" (Reference point) and a basic planning for managing energy and for more effective use of energy throughout the organization.

The Ecofriendly-campus concept essentially focuses on the efficient use of energy conservation and its savings opportunities in a sustainable way. It also gives importance for reduction of contribution to carbon emissions, carbon footprint calculation, use of star rated equipment, encouraging energy use conservation practices in all buildings, reduce the organization's energy consumption, reduce wastes to landfill, and integrating environmental considerations into all contracts and services considered to have significant environmental impacts.

Auditing for Energy Management may be studied in terms of energy savings and opportunities. In general, energy cannot be seen, but we know it is there in wire, pipes and other non-living materials because it shows visible effects in the forms of heat, light and power. The energy consumption, energy sources, energy monitoring, lighting, vehicle movement, electrical and electronics appliances, and transportation are addressed by this indicator. Energy usage is an important aspect of campus sustainability and requires no explanation for its inclusion in the assessment. However, energy saving, and opportunities may be taken into consideration while energy is extensively used. An old incandescent bulb uses approximately 50W to 100W while an energy efficient LED uses only less than 10W which shows the positive indication on energy savings. Energy auditing deals with the conservation methods to reduce its consumption related to environmental degradation. In addition, suggestions and recommendations might be given after auditing which in turn useful for energy savings. Thus, it is essential for any environmentally responsible institution to examine its energy use practices at least once in two or three years using internal and external auditors.

The conduct of energy audit using internal and external energy auditors is playing important role in any organization in terms of energy management. The Energy audit is able to measure the impact of energy potential in an organization so that it helps in determining the better ways to manage the impact on environment. In addition to liquid and solid wastes, biomedical and electronic wastes energy potential and biodiversity audits, attempts may be made to measure the carbon footprint in the organization based on the amount of carbon emissions created by the electrical appliances, vehicles, and human population. It takes into consideration the measure of bulk of CO₂ equivalents exhaled by the organization by which the carbon footprint accounting is done. It is necessary to know how much the organization is contributing towards sustainable development in terms of energy management is being done. It is therefore recommended to measure the carbon footprint in each organization which may be useful for maintaining the ecofriendly campus to the stakeholders.

3. Aims and Objectives of an Energy Audit

An energy audit is a useful tool for developing and implementing comprehensive energy management plans of an organization. The aim of an energy audit is to identify the energy efficiency, conservation, and savings opportunities at the premises of the audit sites in a systematic manner. The audit process is carried out as per the following.

- Review of energy saving opportunities and measures implemented in the audit sites.
- Identification of additional various energy conservation measures and saving opportunities.
- Implementation of alternative energy resources for energy saving opportunities and decision making in the field of energy management.
- Providing a technical information on how to build an energy balance as well as guidance to be sought for particular applications.
- Detailed analysis on the calculation of energy consumption, analysis of latest electricity bill of the campus, understanding the tariff plan provided by the central and State Electricity Board.
- List ways that the use of energy in terms of electricity, electric stove, kettle, microwave, LPG, firewood, Petrol, diesel and others.
- Analysis of electricity bill amount for the last two to three years, amount paid for LPG cylinders for last one year and amount paid for water consumption for human beings and watering to the plants.
- Use of incandescent (tungsten) bulb and CFL bulbs, fans, air conditioners, cooling apparatus, heaters, computers, photo copiers, inverter, generators and laboratory equipment and instruments installed in the organization (for example- 60-watt bulb x 6hours x number of bulbs = kwh).
- Alternative energy sources / nonconventional energy sources are employed / installed in the organization (photovoltaic cells for solar energy, windmill, energy efficient stoves, Biogas, etc.).
- Creating awareness among the stakeholders on energy conservation and utilization.

4. Benefits of an Energy Audit

- > **Reduced Energy Expenses:** The most obvious benefit is that the less energy the Organization uses, the less money that the Organization will have to spend on energy costs.
- ➤ **Identify Problems:** An energy audit can also help to identify any issues that the equipment might have. For example, the auditor could find small leaks in the compressed air system. These leaks would cost a significant amount of money if it is not noticed. Auditors can also detect dangerous health risks like the carbon monoxide that's emitted from equipment that hasn't been vented properly. With a regular energy audit, the organization will be able to address these kinds of issues promptly to help ensure the health and safety of the staff members.
- ➤ Increased Employee Comfort: During the audit, the Organization might learn about changes that have been made regarding insulation and air sealing. Completing these enhancements will help create a more reliable and more efficiently cooled or heated space for the employees. In turn, more comfortable employees tend to be more productive, so not only will the Organization save on energy costs, but may also improve overall well-being.
- Personalized Recommendations: Working with an energy expert can help learn about new energy-efficient technologies. The professional will customize a plan, recommending which upgrades will give the most return on investment. These might include updated lighting systems, a new HVAC system, weatherization measures like insulation and air sealing, and more. While some of the recommendations might have a substantial up-front cost that many of them will pay for themselves in a short period of time with significantly reduced energy expenses.
- > Show Environmental Concern: By taking steps to be more energy efficient, the Organization will be showing the employees and clients that the organization cares about the impact on the environment.
- > Increased Property Value: Using the recommendations of an energy auditor to make facility more energy efficient could also help to increase its overall worth. Things like solar panels, high-efficiency LED lighting, and weatherization procedures are all things that contribute to a higher property value.
- > Longer Equipment Lifespan: An energy auditor might recommend to update some of the equipment for maximum energy savings. If the Organization decide to upgrade, it will not only save on energy costs, but also expect the equipment to last a long time. This is because newer, more energy-efficient equipment doesn't have to work as hard as older, outdated units to provide the same level of performance.
- > Energy audit evaluation: Energy audits will evaluate the Organization "as a whole", the aim is to consider a wide range of available alternatives (Electrical, Mechanical, Thermal Water and Transportation).
- > **Energy audit Opportunities:** The audit will not only inform about the opportunities but also provide information with financial analysis. This will enable prioritization based on financial benefit and return on investment. It provides technical information regarding the proposed energy conservation measures.
- > Analysing the quality of Energy Audit: A good quality audit will investigate the historical energy usage and find the essential issues using statistical methods. It

Provides information with emissions analysis to help understand the benefits of the decisions from an environmental standpoint. The audit provides benchmark information to help compare the energy use performance with others.

5. Procedures followed in an Energy Audit

In order to conduct an energy audit, several methods are adopted in the audit sites in which walk-through audit is conducted. The balance of total energy inputs with total energy outputs and identification of all energy streams in a facility are taken into account. The amount of energy used by each of its energy streams are calculated as per the methodology mentioned in the audit Manual. The top three operating expenses of the Organization are typically observed to be energy (both electrical and thermal), labour and materials. During the audit, physical verification of Lighting, Ceiling, Table and Exhaust Fans, A/C machines, Solar panels, Heaters, Generators, Uninterrupted power supply machines and ventilators load fixtures and verification of installed energy efficient system's capacities are carried out. Inspection of when the cost or prospective cost savings in each of the above components are considered, energy always wins, and the energy management task becomes a key cost reduction area. The energy audit assisted in better understanding how energy and fuel are used in the Organization as well as identifying waste factors and development potential towards energy savings opportunities. Finally, after the audit process, the energy audit included suggestions for energy cost reduction, preventive maintenance and quality control activities, all of which are critical for the utility operations in the auditee (Organization).

The audit involved visiting the campus and physical verification of the loads and sources installed. The entire campus is divided into different sections and those sections are audited in which electrical fittings and energy supply are monitored. The production process flow is studied and electricity consumption are measured. Location of the electrical machines, conditions of them and their accessories are inspected through physical verification is observed as per the regulation of Indian Green Building Council and World Green Building Council. The energy bill from the supply utility company (Example: Tamil Nadu Electric Generation and Distribution Corporation Limited, Chennai) is audited and assessed for the load demand requirement and efficient consumption of energy. Stakeholders are interacted with the scope for improvement and energy management during the audit. Potential areas in which the scope of energy conservation and saving opportunities available in the current context have been identified and suggested for implementation to the Organization. The level of carbon dioxide might be measured in different places across the Organization campus using a portable CO₂ Analyzer to calculate the carbon footprint. It may be useful to check where carbon emission is prominent which could be taken into account to reduce.

The audit involves visiting physical position of load & carry out inventory of load. Due measurement of electrical load of equipment & circuit is carried out. Energy bill received from TNEB is audited & studied for KWH requirement & how efficiently energy is used. Various positions are interacted, familiarized with energy audit & involved for successful & result oriented energy audit. Energy conservation & saving opportunities are identified during round & measurement for implementation.

6. Types of Energy Audit

The Energy Audit types depends on the following factors:

- Industry/ Organization type and its function
- Intense and the extent to which final audit is required, and
- The magnitude of cost reduction

Thus Energy Audit can be classified into the following types.

- 1) Preliminary Energy Audit
- 2) Detailed Energy Audit
- 3) Potential and magnitude of Energy Audit
- 4) Comprehensive Energy Audit

6.1. Preliminary Energy Audit Methodology

Preliminary energy audit gives a quick access to:

- Estimating and establishing energy consumption in the organization
- Estimate the scope of audit
- Identify the areas of maximum energy consumption
- Identify the areas of improvement
- Setting benchmark
- Performing Preliminary energy audit uses existing data.

6.2. Detailed Energy Audit Methodology

The detailed Energy audit offers the most accurate estimation of energy savings and cost. A comprehensive audit provides a detailed energy implementation plans for a facility, as it evaluates all major energy consumption systems. It considers the effects of all projects, accounts for the energy use of all major equipment, and includes detailed energy cost saving calculations and project cost. Energy Balance is the key element in detailed energy audit. The estimated use is compared to utility bill charges. There are three phases in detailed energy audit

Phase I - Pre -Audit Phase

Phase II - Audit Phase

Phase III - Post Audit Phase

6.3. Potential and Magnitude of Energy Audit

A systematic and structured method is necessary for an efficient working of energy audit process. An initial site study is carried out for planning the procedures necessary for an audit.

Initial Site Study and Preparation for Detailed Auditing

An initial site study visit might take one or two days and gives the Energy Auditor an opportunity to meet the concerned person (Auditee), to familiarize with the site and to assess the procedures necessary to carry out the energy audit.

During the initial site visit the Energy Auditor carries out the following actions: -

- Discussing the aims of the energy audit with the audit study site's management.
- Discussing the economic factors associated with the recommendations of the audit.
- Analysing the major energy consumption data with the concerned person.

- Obtaining the available audit site drawings building layout, electricity distribution, steam distribution, compressed air distribution, etc.
- Conducting Walk-through audit around site.

The main aims of this visit are:

- Finalising the Audit team members
- Identifying and analysing the main energy consuming areas during the audit.
- Identifying existing instrumentation/ additional metering required.
- To decide if any meters will have to be installed prior to the audit eg. kWh, steam, oil or gas meters.
- Identifying the instruments required for carrying out the audit.
- Planning the time management
- Collecting the macro data on major energy consuming areas.
- Conducting awareness meetings/ programmes.

6.4. Comprehensive Energy Audit

A comprehensive audit can take from several weeks to several months depending on the nature and complexity of the site to complete the audit process. Detailed study is carried out to establish, and investigate, energy and material balances for specific departments. Possible checks of plant operations were carried out over extended periods of time, at nights and at weekends as well as during normal daytime working hours, to ensure that nothing is overlooked.

The audit report includes list of energy inputs and product outputs by major department or by major processing function and estimates the efficiency of each step of the Organization. The methods for improving the efficiency will be listed, and it also includes preliminary assessment of the cost of the improvements and expected payback on any capital investment needed. The audit report concludes with specific recommendations for detailed engineering studies and feasibility analysis. The comprehensive energy audit is useful in identifying the major energy consuming areas to be surveyed during the audit and to identify any existing instrumentation/additional metering required. Proper care should be taken while identifying the instrumentation required for carrying out the audit and to plan the time management for collecting the macro data from energy consuming areas. The audit report is definitely useful for energy management.

The information to be collected during the detailed audit includes:

- 1. Energy consumption by type of energy, by department/area, by type of process equipment, by end-use
- 2. Energy cost and tariff data
- 3. The distribution and generation of site services (eg. Electricity, Compressed air, steam).
- 4. Sources of energy and its supply (e.g. electricity from the grid or self-generation)
- 5. Potential alternative for fuel substitution, process modifications, and the use of co-generation systems (combined heat and power generation).
- 6. Energy conservation and management awareness training programs within the Organization.

The audit team collects the following baseline data:

- Major Equipment details, process/technology used
- Water consumption
- Fuel usage
- Capacity utilisation
- Electrical energy consumption
- Steam consumption
- Yield/ Efficiency

7. Carbon footprint by measuring Carbon dioxide level in the Campus

The level of Carbon dioxide is measured in different places across the Organization campus using a portable CO₂ Analyzer (Non dispersive infra-red meter). In addition, CO₂ meter is also displayed the readings of atmospheric temperature, relative humidity, and dew point in the places, where the level CO₂ is measured. The meter started measurements of CO₂ level in the atmosphere after powered ON and updated the readings every second in the display screen. If the operating environment is changed (example from high to low temperature) which took 30 seconds for CO₂ sensor to respond and 30 minutes for flexibility in relative humidity. The meter features an audible alarm to give warnings when CO₂ concentration exceeds the set limit. It emits beeps (Abt.80Db) when CO₂ level goes over the set value and stops when any key (except SET) is pressed, or the readings fall below the set values.

The Carbon footprint per year is calculated (www.carbonfootprint.com) based on electricity usage per year in which CO_2 emission from electricity and the sum of transportation per year in terms of number of the shuttle buses service operated by the Organization and number of cars, motorcycles and trucks entering in the Organization campus. These factors are multiplied with total number of trips in each day and approximate travel distance of vehicles covered in each day with a coefficient (0.01) to calculate the emission of CO_2 in metric tons per year.

Humans contribute to a massive increase of carbon dioxide emissions by burning fossil fuels, deforestation, and other industrial activities. Methane (CH₄) is largely released by coal, oil, and natural gas industries. Anthropogenic activities are responsible for almost all of the increase in greenhouse gases in the atmosphere over the last 150 years. The largest source of greenhouse gas emissions from human activities is from burning fossil fuels for electricity, heat, and transportation.



Calculating Carbon Foot Print

Audit Criteria Selection of Audit Team Audit Plan Audit Plan **Energy Audit** Preparation Checklists Preparation Initial Walk-through Collecting Energy bills and available data Priliminary Analysis Data inventory and measurements Analyzing Energy Use Patterns **Energy Audit** Benchmarking and comparative analysis Execution Identifying Energy **Efficiency Potentials** Cost - Benifit Analysis **Energy Audit** Writing audit report with Reporting Preparing action plan for Post-Audit implementing the

The Methodology of the Audit is presented in the following chart

Flow chart of Energy Audit Methodology


implementation

action plan

Activities

8. Energy Audit Process

Energy audit is a sequence of tasks performed in a planned manner. It requires discussion, survey, collection of data, analysis, and reporting.



Opening Meeting with Principal and Management Representatives of S. A. Engineering College (Autonomous), Thiruverkadu, Chennai With Audit Team of the Nature Science Foundation

8.1. Steps involved in an Energy Audit

- Step 1: Opening meeting among the audit team and auditees
- Step 2: Planning and organizing the energy audit
- Step 3: Conduct a walk-through audit at different sites
- Step 4: Macro data collection and observation
- Step 5: Analysis of data collected from the Organization
- Step 6: Best practices followed in the Organization towards energy savings
- Step 7: Recommendations for further improvement
- Step 8: Exit meeting after the audit to discuss about the audit findings

8.2. Systems studied during the Energy Audit

- Physical verification of lighting, fan a/c machines, ventilators load fixtures.
- Verification of installed energy efficient systems.
- Inspection of Solar panel, Generators, Uninterrupted power supply machines.
- Inspect and verify the maintenance aspects of installed Generators and additional backup power sources.
- Analyse the electricity consumption through the supply utility company (Example: Tamil Nadu Electric Generation and Distribution Corporation Limited, Chennai).
- Review the potential usage of alternative energy resources.
- Review the energy conservation awareness among the stakeholders for optimum use of electricity and its savings.

8.3. Planning and organizing the Energy Audit

Planning and organizing are the integral part of the energy audit. An initial visit to the audit sites is organized and the areas to be inspected are listed. Following the listing, information on the energy consumption of various blocks in the recent past is obtained, and a planned analysis is carried out.

8.4. Walk-through Audit Process

Simple audit, screening audit or visual audit are the other names, by which walk-through audits are addressed. The main purpose of the walk-through audit is to obtain general information about the sites in which electrical energy is being used at the maximum. More specific information has been obtained from the maintenance and operational people during the time walk-through audit. It also included a walk-through of the facility to become familiar with the building's operation and a brief evaluation of facility utility bills (amount paid for electricity) and other operating data. During the audit the primary problem areas are discovered.

8.5. Macro Data collection and observation

Current level operation and practices within the campus are assessed and then the data regarding the number of electrical loads connected in each section are collected. The power ratings of each component and their respective hours of operation are also observed and documented for preparing the recommendations to the Organization.

8.6. Measurements in the Energy Audit process

An energy audit required measurements, such as the energy identification and quantification, and these quantities necessitate the instruments used in a consistent way. Some of the basic electrical parameters are monitored during the energy audit such as Voltage (V), Current (I), Power factor, active power (Kw), apparent power (demand in Kva), reactive power (Kvar), energy consumption (Kwh), frequency (Hz), harmonics, illumination level, etc. Temperature and heat flow, radiation, air and gas flow, liquid flow, speed, air velocity, noise and vibration, dust concentration, TDS, Ph, moisture content, relative humidity, flue gas analysis – CO₂, O₂, CO, SO₂, NO₂, combustion efficiency are the mechanical, thermal and other parameters that are analysed during the audit depending upon the requirements.

9. About the Institution

9.1. S. A. Engineering College (Autonomous)

S.A. Engineering College (Autonomous) offers the students with advantageous atmosphere with state-of-the-art facilities, distinguished mentors, and pleasant environment. The institution provides the employability educational communication skills for the development of students. It provides quality education in an environment of discipline. The focus is on shaping students to become selfdisciplined, self-dependent and self-confident individuals. SAEC pulls out all the stops to mould the students' career in such a way that they excel in all fine distinction of life. The College's stand is not only on mere acquisition of course knowledge and its application but also on all-round personality development of the student and his value system. The infrastructure facilities have also been made to allow detailed learning ambience for the students. The full-fledged eco-friendly offers a quality environment to the students.

History

Towards fulfilling the above objectives, the Dharma Naidu Educational & Charitable Trust established the S.A. Engineering College in the year 1998 – '99 in accordance with the general policy of the Govt. of TamilNadu to give high priority to Technical Education. The campus is spread over a vast area of about 42 acres and has 2.25 lakh sq.ft. of constructed area which includes class rooms, drawing halls, laboratories, workshops and associated facilities. In recognition of the quality system of high caliber being implemented for the administration of the institution and achievement of its goals, m/s. TUV NORD have recorded ISO 9001: 2008 certification. The institution has NBA Accredited Departments and NAAC "A" Grade certification.

Standards

The College maintains high standards of education by providing a wide array of world-class academic facilities, employing highly qualified and experienced faculty members and creating an ambience conducive to quality education. The College offers the following 8 Undergraduate courses in Engineering, 4 Post Graduate courses in Engineering, Master of Computer Applications (M.C.A) and Master of Business Administration (M.B.A). The College is well-planned and well-designed, built with more than 4 lakh square feet of constructed area. The aesthetically designed campus has ultramodern facilities with separate academic wing for each department, administration block, laboratories and workshops, state-of-the-art computer labs, spacious classrooms, well-stocked library, conference hall, separate seminar hall for each department, canteen, dining hall with hygienic kitchen, playgrounds, and separate hostel for boys.

Vision

To transform our institution into quality technical education centre imparting updated technical knowledge with character building.

Mission

- To create an excellent teaching and learning environment for our staff and students to realize their full potential thus enabling them to contribute positively to the community.
- To significantly enhance the self-confidence level for developing creative skills of staff and students.

9.2. About Nature Science Foundation (NSF)

NSF is ISO 9001:2015, 14001:2015, 45001:2018 & 50001:2018 certified and registered with Ministry of Micro, Small and Medium Enterprise (MSME), Government of India Organization functioning energetically towards the noble cause of nature conservation and environmental protection. NSF is managed by a board of trustees of NSF Public Charitable Trust under the TN Societies registration Act 1975 (TN Act 27 of 1975) on 29th November, 2017 at Peelamedu, Coimbatore- 641 004, Tamil Nadu, India with Certificate of Registration No. 114 / 2017. In addition, NSF has 12A, 80G and Form 10AC certificates for income tax exemption and implanting various Government schemes. The main motto of the NSF is to "Save the Nature to Save the Future" and "Go Green to Save the Planet". NSF Branch Offices are also functioning effectively at Gorakhpur, Uttar Pradesh and Faridabad, Haryana, India to adopt the 'Go Green Concept' in a big way. NSF family is wide spread across India with over 115 state-wise Lead auditors to conduct Green and Environment Audits.

NSF is functioning strenuously to conduct different awareness programmes and implement various schemes to public and school / college students towards the noble cause of nature protection. Some of the programmes are also being organized for the benefit of tribal communities to create the supply chain for biodiversity conservation studies. The objectives along with vision and mission are illustrated to promote educational and environmental awareness programmes through social activities for enhancing the quality of life and to conserve nature from environmental pollutants using traditional and modern technologies for sustainable land management. NSF is educating the tribal community children through social service and towards the upliftment of tribes as a whole and make them as entrepreneurs.

International Eco Club Student Chapter (IECSC) has been established for Student volunteers and faculty members are encouraged to conduct National and International events, Student Technical Symposium, Distinguished lecture programme, Environment Day celebration, Ozone Day celebration, Project model exhibition, Awareness programmes on Environmental pollution, Biodiversity and Natural resources conservation etc. with the financial support of the Foundation. NSF is being released 'Magazine' and 'Newsletter' biannually to share the information about Environmental awareness programmes on biodiversity conservation, seminar on soil conservation, water management and solid waste management, restoration and afforestation programmes in Western Ghats of southern India.

In order to encourage the students, members of faculty, academicians, scientists, entrepreneurs and industrial experts those who are involving in nature protection and biodiversity conservation studies across the world, NSF tributes the deserved meritorious candidates with various awards and honours such as 'Best Faculty Award', 'Best Women Faculty', 'Best Scientist Award', 'Best Student Award', 'Best Research Scholar Award', 'Best Social Worker Award', 'Young Scientist Award', 'Life-Time Achievement Award' and 'Fellow of NSF'. These award and honours will be given to the deserved meritorious candidates during the 'Annual Meet and Award Distribution Ceremony' which will be conducted every year during the first week of January.

NSF has introduced various types of Audits such as 'Eco Audit', 'Green Audit', 'Energy Audit', 'Hygienic Audit' Water & Soil Audit, Plastic Waste Management Audit, Biomedical Waste Audit, Solid Waste Management Audit, E-Waste Management Audit, Academic & Administrative Audits including ISO certification process to Academic Institutions, R&D Organizations and Industries towards the accreditation process as well as maintaining a hygienic eco-friendly environment to the stakeholders in their campus. All audits will be conducted as per the Checklist prepared by the NSF ISO Criteria and in compliance with Government Law and Environmental Legislations including World / Indian Green Building Council and the concept of Swachh Bharath Abhiyan under Clean India Mission. Green campus and Environment Policy, Purchase Policy, Energy Policy, MoU, International Eco Club Student Chapter.

Audit processes are being conducted through the certified Auditors as per the following by the NSF

Audit	Certified Auditors	Certified Auditors
Green Audit	• IGBC - Indian Green	Mrs. S. Rajalakshmi
	Building Council	Dr. R. Mary Josephine
	• GBCRS - Green Building	Dr. B. Mythili Gnanamangai
	Code and Green Ratings	➤ Er. N. Shanmugapriyan
	Systems	
	• GRIHA – Green Rating for	
	Integrated Habitat	
	Assessment	
Energy Audit	• BEE - Bureau of Energy	> Er. D. Dinesh kumar
	Efficiency	Er. N. Shanmugapriyan
	• LEED - Leadership in	Dr. N. Balasubramaniam
	Energy and Environmental	Dr. P. Thirumoorthi
	Design	Dr. G. Murugananth
	• CII-GreenCo – GreenCo	
	Rating System Felicitator	
Environment	• IGBC -Indian Green	Mrs. S. Rajalakshmi
Audit	Building Council	Dr. A. Geetha Karthi
	• ASSOCHAM - Associated	Dr. R. Mary Josephine
	Chambers of Commerce	Dr. B. Mythili Gnanamangai
	and Industry of India	Er. N. Shanmugapriyan
	• FSRS – Fire Safety &	
	Rescue Services	
Hygiene Audit	• FSMS – Food Safety	Mrs. Gaanaappriya Mohan
	Management System &	Dr. R, Sudhakaran
	• Occupational Safety &	Dr. N. Saranya
	Health (ISO 22000:2018)	
	• SBICM - Swatch Bharath	
	under India Clean Mission	
Waste	,	Mrs. Gaanaappriya Mohan
Management	Plastic Waste	Dr. R, Sudhakaran

Audits	Management Audit, ➤ E	er. N. Shanmugapriyan
	Biomedical Waste Audit,	
	Solid Waste Management	
	Audit, E-Waste	
	Management Audit as per	
	the Checklist of NSF	
Academic &	• Academic & > 1	Or. B. Anirudhan
Administrative	Administrative Audits as > I	Or. B. Shreeram
Audits	per the NAAC Criteria and	
	ISO implantation	
	procedure	
	• In compliance with the	
	Environmental legislations	
	and rules and regulations	
ISO	• QMS (9001:2015), > M	Irs. S. Rajalakshmi
Certification	● EMS (14001: 2015), ▶ D	Or. A. Geetha Karthi
	• OHS (45001: 2018),	Ars. Gaanaappriya Mohan
		Or. R. Mary Josephine
	• FSMS (22000: 2018),	
	• QMSMD (13485: 2016),	
	• EnMS (50001: 2018)	

10. Audit Details

Date / Day of Audit : 27.10.2022

Venue of Audit : S. A. Engineering College (Autonomus),

Thiruverkadu, Chennai - 600 077,

Tamil Nadu, India.

Audited by : Nature Science Foundation,

Coimbatore, Tamil Nadu, India.

Audit type : Energy Audit

Name of Auditing Chairman : Dr. S. Rajalakshmi Jayaseelan,

Chairman of NSF & ISO QMS, EMS,

OHSMS, EnMS Auditor.

Name of IGBC AP Auditor : Dr. B. Mythili Gnanamangai,

Vice Chairman of NSF, Indian Green Building Council Accredited Professional.

Mr. B.S.C. Naveen Kumar,

Name of Subject Expert-I : Senior Faculty Mahatma

Senior Faculty, Mahatma Gandhi National Council of Rural Education, Ministry of

Higher Education, Hyderabad.

Name of Subject Expert-II : Dr. D. Vinoth Kumar

Joint Director of NSF & ISO EnMS

Auditor.

Name of Subject Expert-III : Er. D. Dinesh Kumar,

Certified Lead Auditor, IGBC,

ASSOCHEM, GRIHA & LEED

Name of the Energy Auditor : Dr. N. Balasubramanian,

Certified Bureau of Energy Efficiency

Auditors of NSF.

Name of the Eco Auditor : Er. S. Srinivash,

Tamil Nadu Fire and Rescue Services,

Chennai.

Name of Eco & Green Officer : Ms. V. Sri Santhya,

Environment, Energy & Green Council

Programme Officer, NSF.

11. Observations of the Energy Audit

11.1. Facilities visited during the Energy Audit

Date	Section where Energy Audit is conducted
	Administrative Block
	Power House
	Faculty Rooms
	Classrooms
	Seminar Halls
27.10.2022	Auditorium
27.10.2022	Laboratories
	Computer Centres
	Well, Sump and pumps.
	Sewage Treatment Plant
	Hostel
	Library

In the sections, the services offered are monitored, verified, and analysed on the aspects of energy consumption. In all these areas lighting systems forms the major consumer of electrical energy. Three phase electricity service connections available in the campus are provided by Southern Power Distribution Company of TS Limited (TSSPDCL Consumer No. MCL923). The electricity consumption charges are audited and studied for the load demand requirement and efficient consumption of energy. Stake holders are interacted and the scope for improvement has been discussed. Potential areas in which scope of energy conservation and saving opportunities available have been identified and suggested for implementation.

11.2. Systems Studied during the Energy Audit

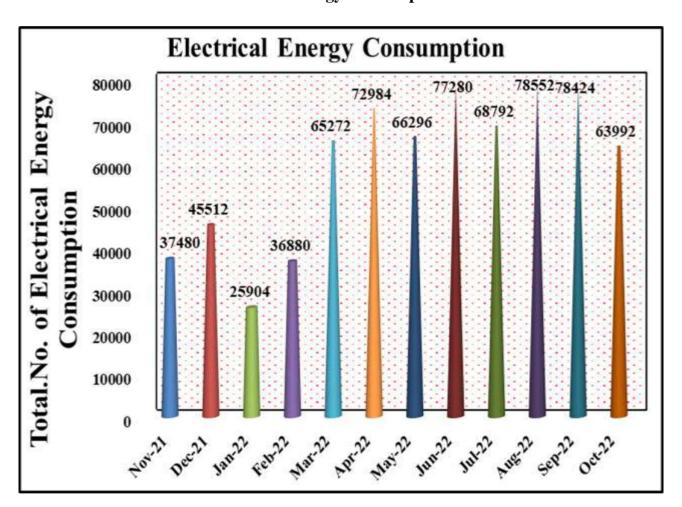
- 1. Lighting fixtures are verified physically.
- 2. Installation of energy efficient lighting systems are verified.
- 3. Installation of safety systems are verified

- 4. Installation of power backup systems (generators and UPS) are verified on the aspect of maintenance and consumption.
- 5. Electricity consumption through the TSSPDCL bills was analysed.
- 6. The energy conservation awareness among the stakeholders for optimum use of electricity and its savings are reviewed.

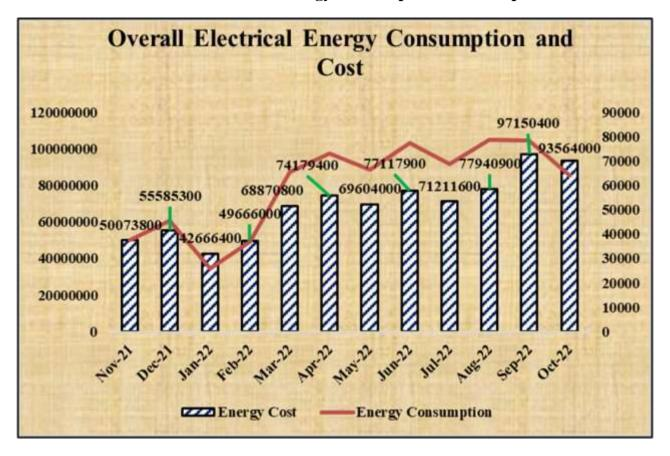
11.3. Energy Consumption and Cost Profile

The following chart shows the profile of energy consumed and the cost for one year by the stakeholders.

Electrical Energy Consumption Profile



Overall Electrical Energy Consumption and Cost profile



11.4. Power supply Equipment and Major Loads.

Table 1. Major Equipment related to Electrical energy utilization in SAEC Campus.

S.No	Equipment/ Utility	Rating/	Quantity
		Capacity	
1	LED Tube Lights	24W	380
2	Flouresecent Lamps	36W	1515
4	Street Light	250W	13
3-a	CFL	14W	771
3-b	CFL	14 VV	//1
4	LED Focusing Light	NIL	
	LED D. 11	15W	32
	LED Bulb	9W	65
5	LED Street Light	100W	14
	I ED Eitting	32W	237
	LED Fitting	20W	8
		10KW	3
6	Solar Water Heater	5KW	1
		10KW	1
7	Solar Panel	20KW	80
,	Solai Fallei	85KW	295

	Solar Street Light	100W	25
8	UPS	NIL	Nil
9	LCD Projectors	80W	70
10	Refrigerators	680W	4
11	Varanda Light load	36W	300
11	varanda Eigitt 10ad	7.5HP	3
12	Lift	6 HP	2
13	Water Doctors	450W	38
14	Water Purification System	5HP	3
15	water runneation System	1.5	26
13		1.5	69
		3.5	11
	AC (Split, Window and Centralized	2.7	3
	AC)	2.7	5
		56	8
		60	8
16	Air Cooler		0
17	All Coolei	NIL 60W	1718
17	Celling Fans	120W	1/16
	Cennig Pans	80W	25
18		400KVA	1
10	-	250KVA	1
	Generators	125KVA	2
	Generators	50KVA	1
		30KVA	1
		5HP	1
19		5HP	3
	Pumps& Motors	3HP	3
20		1HP	4
21	Vacuum Cleaner	1200W	1
22	Drip & Sprinklers Irrigation	NIL	1
23	Ventilators	NIL	
24		60W	6
	Exhaust Fans	450W	4
25	Automatic Lights	NIL	
26	Internet Connectivity	30W	Per Hour
27-1	Podium containing Mike,	60W	5
	z ostoni comming mino,	200W	26
27-2	Speakers	100W	11
	- P - Miles	800W	2
_		60W	7
27-3	Amplifiers	250W	3
27-4	Camera,	2W 289	
27-5	Sensors	NIL	
	Computers	200W	1342
28	Color Printer	30W	4
	COIOI I IIIICI	JU VV	_ +

	Laser printers	57W	57
	Xerox Machines	500W	5
	Scanners	10W	12
29	ECE	20 KVA	90
29	ECE	30KVA	20
30	EEE	5 KVA	30
31	CSE	10KVA	140
31	CSE	20KVA	30
32	MECH	10KVA	50
33	CIVIL	10KVA	30
34	IT	20KVA	60
34	11	10KVA	20
35	H and S and MCA Department	10KVA	80
36	MBA	10KVA	80
37	MAIN LIBRARY	10KVA	30
38	STUDENT ACITIVITY CENTER	10KVA	30
39	BOYS HOSTEL	5KVA	12
40	GIRLS HOSTEL	5KVA	10
41	EXAM HALL	10KVA	20

Table 2. Annual Energy Consumption of Fuels

S.No	Month	Units Consumed (kWh)	Diesel Consumption (Lt)	Petrol Consumpti on (Rs)	LPG Consumption (no. of cylinders)
1.	November-21	364	400	Nil	Nil
2.	December-21	712	400	Nil	Nil
3.	January-22	8	500	Nil	Nil
4.	February-22	1224	500	Nil	Nil
5.	March-22	91	Nil	Nil	Nil
6.	April-22	822	Nil	Nil	Nil
7.	May-22	822	500	Nil	Nil
8.	June-22	522	Nil	Nil	Nil
9.	July-22	511	600	Nil	Nil
10.	August-22	77	Nil	Nil	Nil
11.	September- 22	519	500	Nil	Nil
12.	October-22	263	Nil	Nil	Nil

Table 3: Electrical Energy Consumption and Cost Profile

SL. No	Months	Cost in Rs.	Rating / Capacity units in kWh
1.	November-21	50073800	37480
2.	December-21	55585300	45512
3.	January-22	42666400	25904
4.	February-22	49666000	36880
5.	March-22	68870800	65272
6.	April-22	74179400	72984
7.	May-22	69604000	66296
8.	June-22	77117900	77280
9.	July-22	71211600	68792
10.	August-22	77940900	78552
11.	September-22	97150400	78424
12.	October-22	93564000	63992

Transportation Facilities available in the SAEC Campus



Table 4. Transportation Facilities available in the SAEC campus

S.No	Type of Vehicle	Fuel Used	No. of Vehicles	Non-Pollution Certified (Y/N)
1.	Bus	10,000 L (Per	18	Y
2.	Car	Month)	10	Y

Table 5. 11.5 Quantitative and Qualitative Measurement at SAEC Campus

S.No.	Requirements and checklists of the audit	C	Conformi	ity
	•	Yes	No	NA
1.	Have internal Energy audit procedures been developed and implemented in the Organization?		✓	
2.	Have programmes for the achievement of energy efficiency and conservation objectives been established and implemented as on to Hday in the campus?		✓	
3.	Has a Management Representative, Electrical Engineer, Staff in charge been assigned for energy savings on power consumptions?	✓		
4.	Have programmes for the achievement of prescribed financial outlay for current bills for each building in the campus towards power consumptions?	✓		
5.	Has the organization ensured that personnel performing environmental specific tasks have the required knowledge on energy audit (e.g. education, training programme, seminar, workshop, camp, etc.)?	✓		
6.	Are objectives and targets documented towards energy audit periodically and any Register is made?	✓		
7.	Any analysis of energy flows for energy conservation in terms of the amount of energy input into the system without negatively affecting the output in buildings		✓	
8.	Implications of alternative energy efficiency measures sufficient to satisfy the financial criteria of sophisticated investors	✓		
9.	Identification of the most efficient and cost- effective Energy Conservation Opportunities (ECOs) or Measures (ECMs) taken by the Management	✓		
10.	Are the following energy efficiency and conservation aspects considered in sufficient detail?			
	a. Fluorescent (tube) lights, Incandescent lamp and sodium vapour lights are replaced with CFL / LED	√		
	b. Number of Uninterruptible power supply (UPS) and Power generators for power back-up to alternative current supply facility in each building	✓		
	c. Number of solar panels, solar lights, solar water heaters, electric water heater installed	✓		
	d. Automatic sprinkler system used for irrigation purpose		✓	

	e. Ultra-violet lights and any other harmful lights used with safety precautions		\checkmark	
	f. Attempt in reducing the energy expense and	√		
	carbon footprint	•		
	g. Disposal facility for hazardous arise from	✓		
	electrical gadgets, equipment and installation h. Renewable energy utilization (solar panel, wind	√		
	mill)			
	i. Natural / Mechanical air ventilation at Indoor /	✓		
	Outdoor auditorium, stadium, seminar halls, etc.			
	j. Sign boards indicating Switch OFF / ON, Danger	✓		
	at Electrical equipment and Power transformers in the campus			
11.	Signing of MoU with Govt. and NGOs to ensure			
	about the energy conservation and efficiency in the		✓	
	campus			
12.	Conduction of awareness programmes and outreach		\checkmark	
	programmes on the energy conservation and efficiency			
13.	The details of public transport, battery operated /	√		
	electric vehicles, biofuel use, exhaust fans, boiling	•		
	water system, chillers and geysers on energy			
14.	savings mode Projects and Dissertation works on the energy			
14.	Projects and Dissertation works on the energy conservation and efficiency carried out by students	✓		
	and staff members			
15.	Steps taken to take care of daylighting, AC	✓		
	machines heat emission and ecofriendly			
16.	Refrigerators, etc.			
10.	Use of water metering, IoT based energy efficiency practices, remote waterlines, automation of		\checkmark	
	electrical fittings and gadgets to save energy			
17.	Are all monitoring electrical equipment	✓		
10	appropriately maintained and calibrated?			
18.	Are any energy conservation technologies and retrofit for energy conservation equipment being	✓		
	implemented?			
19.	Skylight roof ratio, fenestration plan and Daylight	√		
	illuminance in building construction towards energy	•		
20	efficiency*			
20.	Any Automatic Lighting Shutoff with occupancy Sensors and Timers, Exterior / Interior lighting		\checkmark	
	control facility*			
21.	Have any rooms and guest suites a master control		√	
	device at the main room entry that controls all		•	
	permanently installed luminaires and switched			
	receptacles*			

				T
22.	Total electricity usage divided by total campus' population (kWh per person)	✓		
23.	The ratio of renewable energy production divided by total energy usage per year		✓	
24.	Total carbon footprint divided by total campus' population (metric tons per person)		✓	
25.	Elements of green building implementation as reflected in all construction and renovation policies	✓		
26.	Greenhouse gas emission reduction awareness programme to the stakeholders		✓	
27.	Computers, Lap tops, I pad, Dot matrix Printer, Laser printers, Xerox Machines, Scanners, Server, Fax machine, Inverter with UPS	✓		
28.	Equipment, Instruments and Machineries			NA
	related to Life Sciences and Biological Sciences			
	including Biotechnology, Nanotechnology, Food			
	Technology, etc			
	Electronic Balances, pH Meter, Hot-air-oven,			
	Microwave oven, Laminar Air Flow, Autoclave,			
	Microscopes, Electophonic, Apparatus,			
	Chromatography devices, Grinders, Mixers, Deep			
	Freezers, BOD incubators, COD digester,			
	Extraction apparatus, Incubators, Co2 incubators,			
	Heating Mantle, Vaccum pump, Vortes Mixer,			
	Magnetic stirrer, Gel rocker, Somicator, Growth			
	chambers, Air curtains, Acrators,			
	Spectrophotometers, Calorimeters, Turbidity meter,			
	Colony counter water bath, Dry bath,			
	Thermocycler, Gene gun, Gel documentation			
	system, Trans illuminator, Ice maker, ELISA reader			
	& Water, Aquarium, zebra fish/animal house			
	facility, Mechanical & Orbital Shakers, cyclo			
	mixer, Lyophilizer, Incinerators, Fermenters, Reactors, Particle size Analyser, XRD, FTR, Muffle			
	furnace			
29.	Chemical Sciences and Engineering			NA
<u></u>	Equipment/Machines			11/7
	Distillation unit, Flow through straight pipe, packed			
	bed distillation, Roll crusher, jaw crusher, sieve			
	analysis machine, Shell and tube heat exchangers,			
	plate and frame filter press, Fume hood,			
	Fluorimeter, Venturimeter, Orifice meter,			
	Nephelometer, Membrane Filtration Apparatus,			
	Sieve set Machine, Jar test apparatus			
30.	DC Shut motor, DC Series motor, DC Compound			NA
	motor, DC Shunt motor, DC Compound generator,			- \-
	Dc series generator, Single phase & Three phase			
L	prime prime			l

transformers, Loading rheostat, Single phase &		
three phase, inductive & capacitive load, Power		
electronics trainer kits, Three phase squirrel cage		
indication motor, Three phase slip ring induction		
motor, AC generator, Stabilizers, synchronizer,		
Half and fully controlled converters, Buck, Boost		
and buck-boost converters, Single phase and three		
phase inverters, synchros, CRO, DS, CRO.		

11.6. Measurement of Carbon dioxide level in the Campus

Despite a massive increase in global warming, environmental changes and human population including many commercial activities now-a-days, the amount of carbon in Earth's atmosphere is playing an important role which act as a global indicator for checking the purity of the atmosphere. Using a portable CO₂ Analyzer, the level of carbon dioxide was measured in different places across S. A. Engineering College (Autonomous), Thiruverkadu, Chennai, Tamil Nadu, India. The observation showed that the concentration of CO₂ in the atmosphere is found to be low which did not exceed the critical limit of CO₂. It is further revealed that all the selected locations are having pure air with good air exchange which are free from pollutants (Table 6).

Carbon footprint, amount of CO₂ emissions associated with all the activities of the College or other entities like building construction and anthropogenic activity by human beings includes direct emissions, such as those that result from fossil-fuel combustion from direct burning, transportation, industrial activities, as well as emissions from electricity generation. In addition, the carbon footprint also contributes to the greenhouse emission.

Table 6. Measurement of CO₂ Concentration in SAEC Campus

S.No.	Different locations of the	Carbon dioxide	Remarks
	Organization's Campus	level (ppm)	
1.	Canteen	456	Aspirational
2.	Classroom	432	Within permissible
			limits
3.	Computer lab	461	Within permissible
			limits
4.	Parking area	455	Within permissible
			limits
5.	Library	425	Within permissible
			limits

Reference of Set values of CO₂ level

As per (ASHARE 62-2019) Indoor air Quality parameters Threshold values

Class A (Aspirational) = Ambient+ 350

Class B (Within Permissible limits) = Ambient + 500

Class C (Marginally Acceptable) = Ambient +700

Calculation of Carbon Footprint at S. A. Engineering College (Autonomous)

- = (electricity usage per year in kWh/1000) x 0.84
- $= (717368 \text{kWh}/1000) \times 0.84$
- = 602.58metric tons

Notes:

Electricity usage per year = 602.58kWh 0.84 is the coefficient to convert kWh to metric tons.



Measurement of CO₂ Concentration various location in SAEC Campus.

11.7. Ways to reduce Carbon Footprint

Evaluating and understanding the CO_2 emission can reduce the negative impact on the environment. Tiny changes can bring good impacts like when it comes to transportation, food, clothing, waste, etc., the following tips helps in reducing the carbon footprint.

Food

- Consumption of local and seasonal products.
- Limiting the consumption of meat and beef.
- Adopting sustainable fishing.
- Avoiding plastic packaging and practising the use of reusable bags.
- Sense of buying only necessary things.

Clothing

- Taking good care of clothes.
- Buying second hand products or borrowing
- Using the clothes made from recycled products with eco label

Transport

- Adopting carpooling practice, using cycles and public transport
- Usage of No Pollution certified vehicles.

Energy and waste

- Turning down the heating.
- Short showers
- Proper usage of water while brushing teeth or cleaning the dishes
- Proper care while charging the batteries.
- Selecting star rated equipment and EU Energy labelled products
- Reduce and recycle of wastes.

11.8. Light Intensity Measurement

Light intensity or light output is used to measure whether a particular light source provides enough light for an application needed. There is a well-established light level recommendation for a wide range of applications in lighting industry and also for the type of space. Understanding the light intensity helps to properly evaluate whether the space has adequate lighting conditions or not. Light intensity is measured in terms of lumens per square foot (foot-candles) or lumens per square meter (lux). Measuring the amount of light that falls on a surface allows to evaluate if the particular space has sufficient light to perform the tasks.

A light meter (lux meter) is used to measure the amount of light in a space/on a particular work surface. The light meter consists of a sensor that measures the light falling on it and provides the user with a measurable illuminance reading. Light meters are an especially useful tool for measuring light for safety or over-illumination. The light intensity is usually measured by taking initial reading, where the lightings are turned off (Baseline measurement) and the final reading is taken by turning on the lights in the particular space (illuminated level). Subtracting the baseline measurement from illuminated level gives the light intensity of the particular room/ space.

Table 7: Light intensity measured at various locations of SAEC Campus.

S.No	Location	Light Intensity (Lux)
1.	Canteen	435-500
2.	Classroom	280-350
3.	Computer lab	300-340
4.	Parking area	300- 340
5.	Library	450- 500



Light intensity measured at various locations of SAEC Campus.

Reference set of values for LUX Table: 8 Recommended level as per (ASHARE 62-2019) Iluminance (LUX)

Sl. No	Building	Type of Spaces	Illuminances
			(LUX)
1.	Places of Assembly	Libraries	500
		Research room	100
2.	Main Block	Computer room	500
3.	Hotels	Lobbies	100
		Reception rooms	300
		Small office	300
4.	Office	Conference	500
		Landscaped office	500
5.	Restaurants	Cafeterias Area	300
		Kitchens	500
6.	College	Classroom	300
		Corridors	100
		Faculty room	300

Solar System and solar water heater in S. A. Engineering College (Autonomous), Thiruverkadu, Chennai.



RO Water Facilities Available in SAEC Campus



12. Best Practices followed in the Organization


- Transformer, Generators and UPS are protected properly with fencing and kept awareness boards on 'Dangers' and 'Warnings'.
- Most of places, sign board of 'Switch ON' and 'Switch OFF' are kept towards saving energy measures to the stakeholders.
- Electrical wires, switch boxes and stabilizers are properly covered without any damage which will cause any problems to the staff and student members.
- Installed roof top solar power plant.
- Installed automatic switches with sensors.
- HVLS Fans are fitted in the auditorium.
- Water level controllers are used.
- Power factor is maintained near to unity with APFC.
- STP is used for water recycling which is functioning well.
- Replaced old generation computers and TV with LED monitors.
- Promoting ECON awareness and practice among the stakeholders are being conducted periodical through Association, Clubs, Forums and Chapters.
- Usage energy efficient light-emitting diode (LED) bulbs instead of incandescent and CFL bulbs.
- Maintenance of appliances and replaced old appliances in all laboratories
- Value added / Non-formal / Certificate / Diploma course on 'Energy and Environment Management Audits' are being conducted for the benefit of students and research scholars to become a certified Lead Auditor.
- Establishment of a system of carpooling among the staff members and students to reduce the number of four wheelers coming to the College.
- Discouraging the students and research scholars using two wheelers for their commutation in the campus.
- Switching off the lights, fan, air conditioners, equipment and instruments when they are not in use.
- Sewage treatment plant available in the SAEC campus.



Energy Management and Conservation Activities in S. A. Engineering College (Autonomous), Thiruverkadu, Chennai.



Best Practices Followed by the Institutions in S. A. Engineering College (Autonomous), Thiruverkadu, Chennai.



Computer lab and library facilities available in SAEC Campus.

13. Recommendations for improving the energy efficiency and energy Conservation in the Organization

The energy audit included suggestions for energy cost reduction, preventive maintenance, and quality control activities, all of which are critical for utility operation in the audit sites.

- Procurement of equipment with energy efficiency (4-5 star rated equipment) during replacement may be considered.
- Daylight sensors can be implemented in future.
- Star rated fan can be used in near future.
- DG set Automatic syne can be implemented



Windup Meeting with Principal and Management Representatives of S. A. Engineering College (Autonomous), Thiruverkadu, Chennai with Audit Team of the Nature Science Foundation.

- Optimal water usage and temperature settings may be used which are coming under automatic process towards energy savings.
- Continuous monitoring and analysis of energy consumption by dedicated team may be planned within the campus.
- Turn off electrical equipment when not in use
- Use computers and electronic equipment in power saving mode.
- Installation of Biogas plant for hostel kitchen as well canteen.

- Automatic switches with occupancy sensors in common areas
- Inclusion of on campus e-vehicle.
- Monthly use of electricity in the College may be reduced to a greater extent by means of undertaking a periodical energy audit.
- There are fans of older generation and non-energy efficient which can be phase out by replacing with new energy efficient fans.
- Regular monitoring of equipment in all laboratories and immediate rectification of any problems.
- Internal energy policy such as preventive maintenance and breakdown maintenance policy should be implemented.
- Separate representative for maintenance to be followed.
- Plan for diesel consumption need to be implemented
- Energy meter in each building to be implemented
- Automotive energy such as solar panel, solar water and wind mill can be implemented to meet 40% of diesel consumption
- IOT based projects such as water sprinkler, Automatic light, A.C turn off, Water flow to be implemented, disposal for E- waste to be implemented.

14. Recommendations on Carbon Footprint in the Organization

- Encourage students and staff members to use bicycles and battery-operated vehicles to reduce fuel consumption and carbon emission.
- Establish a more efficient cooking systems like biogas operated machineries to save fossil gas in hostel kitchen and canteen.
- More use of generators, inverters, and UPS every day should be discouraged which could save electrical energy.
- Large number of ventilation and exhaust systems may be placed in auditorium, seminar and conference halls to reduce the carbon dioxide level among the participating students, scholars and staff members.

15. Conclusions

Considering the fact that the organization is a well-established, long time run establishment with good reputation, there is significant scope for conserving energy and make the campus as self-sustained in it. The energy conservation initiatives taken up by the institution are substantial. Energy efficient lighting schemes, awareness created among stakeholders and necessary power backups are being practiced by the institution. There are some best Practices followed on Energy Audit in the Organization like Transformers, Generators and UPS are protected properly with fencing and kept awareness boards on 'Dangers' and 'Warnings'. It is observed that the most of places, sign board of 'Switch ON' and 'Switch OFF' are kept towards saving energy measures to the stakeholders. Electrical wires, switch boxes and stabilizers are properly covered without any damage which will cause any problems to the staff and student members. Few recommendations, in addition, can further improve the energy savings of the Organization. This may lead to the prosperous future in context of Energy Efficiency Campus and thus sustainable environment and community development to the stakeholders in coming years to come.

16. Acknowledgement

Nature Science Foundation, Coimbatore, Tamil Nadu, India is grateful to the Management, Principal and Coordinator of S. A. Engineering College (Autonomous), Thiruverkadu, Chennai for providing us necessary facilities and co-operation during the energy audit process. This helped us in making the audit a success. Further, we hope that the best practices on sustainability followed by the Organization and recommendations and suggestions given by the NSF will boost the new generations to take care of the Electrical energy conservation, Energy saving measures and sustainability incompliance with the applicable regulations, policies and standards in the College Campus.

17. References

- Asnani, J. and Bhawana, S. 2015. Study of awareness and habits among home makers during purchasing electrical household equipment. *International Journal of Applied Home Science* **2** (7&8): 201-206.
- Backlund, S. and Thollander, P. 2015. Impact after three years of the Swedish energy audit programme. *Energy*, **82**: 54-60.
- Bae, S.H. and Seol, I. 2006. An exploratory empirical investigation of environmental audit programs in S&P 500 companies. *Management Research News* **29** (9): 573-579.
- Buckman, A.H., Mayfield, M. and Beck, S.B.M. 2014. What is a smart building?. *Smart Sustainable Built Environment* **3** (2): 92-109.
- Cabrera, E., Pardo, M.A., Cobacho, R. and Cabrera, Jr, E. 2010. Energy audit of water networks. *Journal of Water Resources Planning and Management*. **136** (6): 669-677.
- Cardozo, N.H., da Silveira Barros, S.R., Quelhas, O.L.G., Filho, E.R.M. and Salles, W. 2019. Benchmarks analysis of the higher education institutions participants of the Green Metric World University Ranking. Springer, Universities and Sustainable Communities: Meeting the Goals of the Agenda 2030, World Sustainability Series. pp. 667-683.
- Choy, Er.A. and Karudan, R. 2016. Promoting campus sustainability: A conceptual framework for the assessment of campus sustainability. *Journal of Social Sciences and Humanities* **11** (2): 112-118.
- Fachrudin, H.T., Fachrudin, K.A. and Utami, W. 2019. Education activities to realize green campus. *Asian Social Science* **15** (8): 18-27.
- IGBC, 2021. Indian Green Building Council. https://igbc.in/igbc/
- Ingle, A., Moezzi, M., Lutzenhiser, L. and Diamond, R. 2014. Better home energy audit modelling: incorporating inhabitant behaviours. *Building Research & Information* **42** (4): 409-421.
- Lauder, A., Sari, R.F., Suwartha, N. and Tjahjono, G. 2015. Critical review of a global campus sustainability ranking: Green Metric. *Journal of Cleaner Production* **108**: 852–863.
- Leon-Fernandez, Y. and Dominguez-Vilches, E. 2015. Environmental management and sustainability in higher education: The case of Spanish Universities. *International Journal of Sustainability in Higher Education* **16**: 440-455.

- Mishraand, U. and Patel, S. 2016. Awareness regarding energy efficiency star labelling on household appliances amongst the consumers of Vadodara city. *International Journal of Applied Home Science***3** (9&10): 330-338
- Padmini, E. 2007. *Biocharacterization Calculations and Biostatistics*. Books and Allied (P) Ltd, Kolkata, India.
- Peters, G.F. and Romi, A.M. 2014. Does the voluntary adoption of corporate governance mechanisms environmental risk disclosures? Evidence from greenhouse gas emission. *Journal of Business Ethics* **125** (4): 637-666.
- Pramanik A.K. 2013. Environmental Audit and Indian Scenario, Environmental Accounting and Reporting. Deep and Deep Publications, New Delhi, India. p.312.
- Shriberg, M. 2002. Institutional assessment tools for sustainability in higher education: strengths, weaknesses, and implications for practice and theory. *International Journal of Sustainability in Higher Education* **3** (3): 254-270.
- Singh, M., Singh, G. and Singh, H. 2012. Energy Audit: A case study to reduce lighting cost. *Asian Journal of Computer Science and Information Technology* **2** (5): 119-122.

Mrs. S. Rajalakshmi, 8 %, NBA, NSF, Founder & Chairman NATURE SCIENCE FOUNDATION LIG-II, 2869, Gandhi Managar Pedamedu, Coimbatore - 641 004 Tarnil Nadu, India.

Dr. P.V. Sreenivasan, M.Sc., M.Phil, Ph.D., Director

NATURE SCIENCE FOUNDATION LIG-II, 2669, Gandhi Managar Peelamedu, Coimbatore - 641 004 Dr. D. Vinothkumar, M.Sc., M.Phil, Ph.D., FNSF, Joint Director NATURE SCIENCE FOUNDATION LIG-II, 2009. Gendhi Managar

Certificates of Nature Science Foundation, Coimbatore, Tamil Nadu.

- 1.ISO Certificate (QMS 9001:2015)
- 2.ISO Certificate (EMS 14001:2015)
- 3.ISO Certificate (OHSMS 45001:2018)
- 4.ISO Certificate (EnMS 50001:2018)
- 5.MSME Certificate
- 6.NGO Darpan NITI Aayog
- 7.12A Certificate
- 8.80G Certificate
- 9.10AC Certificate

Certificate of Registration



This is to Certify That The Quality Management System of



NATURE SCIENCE FOUNDATION

LIG II, GANDHIMAA NAGAR, PEELAMEDU, COIMBATORE - 641004, TAMILNADU, INDIA.

has been assessed and found to conform to the requirements of

ISO 9001:2015

for the following scope :

PROVIDING ENVIRONMENT, ENERGY, GREEN AND HYGIENE AUDITS TO ACADEMIC INSTITUTIONS AND ORGANISATIONS AS PER THE OWN CHECKLIST AND AWARDS TO MERITORIOUS CANDIDATES.

 Certificate No
 20DQHY90

 Initial Registration Date
 : 08/01/2021
 Issuance Date
 : 08/01/2021

 Date of Expiry*
 : 07/01/2024
 : 08/01/2024

1st Surve. Due : 08/12/2021 2nd Surve. Due : 08/12/2022









ROHS Certification Pvt. Ltd.

400, Abditutes fluiding, 35. Notes Place, New Debt. - 1D CCP, Junes phase: + 91.21.42525522 | e-said: sepisoremications as in | secietic series advantification as in The Registration is not at a Product Quality Confidence in security completes application of new Management and the Product Quality Confidence in security completes of new Management and the Product Quality Confidence in the property of RIPID and internal domains.

Certificate of Registration



This is to Certify That The Environmental Management System of



NATURE SCIENCE FOUNDATION

LIG II, GANDHIMAA NAGAR, PEELAMEDU, COIMBATORE - 641 004, TAMILNADU, INDIA.

has been assessed and found to conform to the requirements of

ISO 14001:2015

for the following scope :

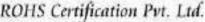
PROVIDING CONSULTANCY SERVICES FOR ENVIRONMENT, ENERGY, GREEN, HYGIENE, SOIL AND WATER, WASTE MANAGEMENT, BIOMEDICAL WASTE MANAGEMENT, E-WASTE MANAGEMENT, PLASTIC WASTE MANAGEMENT AND ACADEMIC AND ADMINISTRATIVE AUDITS TO EDUCATIONAL INSTITUTIONS AND INDUSTRIAL SECTORS AS PER THE OWN CHECKLISTS, START UP THE INTERNATIONAL ECO CLUB STUDENTS CHAPTER, OFFERING LEAD AUDITOR COURSE ON ENERGY AND ENVIRONMENT, AWARDS TO MERITORIOUS CANDIDATES.

 Certificate No
 22DEJI67

 Initial Registration Date
 : 21/05/2022
 Issuance Date
 : 21/05/2022

 Date of Expiry*
 : 20/05/2025
 : 21/04/2023
 2nd Surve. Due
 : 21/04/2024





\$1-1, in their Susses Shiller Courses Built Sugar 19:20000 | mail - highli rehissort Busine princ | melate - monumbases fination colo

The Reported is not a busine Goding Confloar. Melforth coccepted ampleton of percollens andre. This for scaffening assessment them is Destined a six account of Athlet and many which descended









QCS MANAGEMENT PVT. LTD.

MANAGEMENT SYSTEMS CERTIFICATION



ISO 45001:2018 (Occupational Health & Safety Management System)

NATURE SCIENCE FOUNDATION

ADDRESS: NO. 2669, LIG-II, GANDHI MANAGAR PEELAMEDU COIMBATORE - 641 004 TAMIL NADU, INDIA.

Scene of Certification:

PROVIDING TRAINING AND AUDITING SERVICES IN THE FIELD OF
GREEN CAMPUS, ENVIRONMENT, ENERGY, OCCUPATIONAL HEALTH AND SAFETY, HYGIENE AND
WASTE MANAGEMENT AT EDUCATIONAL INSTITUTES AND INDUSTRIAL SECTOR.

Certificate Number: QCS/EUAS/OHS/002

2nd Surveillance Audit Within : 02/07/2023 2nd Surveillance Audit Within : 02/07/2024 Re-certification Due Date : 02/08/2025



: 03/08/2022

: 02/08/2023

Issue Date

Expiration Date



Partha Bagchi (Managing Director)

Validity of this Certificate is subject to Surveillance Audits to be conducted before scheduled due dates of surveillance audits as mentioned on the certificate, failing which the certificate will stand to be withdrawn and need to be treated as an initial certification process to reactivate its continuity on the register of EUAS and QCS. This Certificate is valid when confirmed by data listed on the (Euro Universal Accreditation Systems) EUAS" www.euas-ac.org. The authenticity & validity of this certificate may be re-affirmed by referring to our company website - www.euas-ac.org. The authenticity & validity of this certificate may be re-affirmed by referring to our company website - www.euas-ac.org. The authenticity & validity of this certificate out on the 'Certification Contract' (Annex 13) may render this certificate invalid. Any alteration, forgery or falsification of the content or appearance of this document is unlawful and offenders may be prosecuted to the fullest extent of law. This certificate remains the property of QCS and to be returned on request.

REGISTERED OFFICE: 37E/1(310) 2nd STREET, MODERN PARK, GREENAGE APARTMENT - 2nd FLOOR, SANTOSHPUR, KOLKATA - 700075, WEST BENGAL, INDIA.

Email: info@ocsol.com. Call: +91 8697724963, +91 8902447427. Website: www.qcspl.com



Certificate of Registration

This is to certify that

NATURE SCIENCE FOUNDATION

LIG II, GANDHIMAA NAGAR, PEELAMEDU, COIMBATORE - 641 004, TAMILNADU, INDIA.

> has been independently assessed by QRO and is compliant with the requirement of:

> > ISO 50001:2018

Energy Management Systems

For the following scope of activities:

PROVIDING CONSULTANCY SERVICES FOR ENVIRONMENT, ENERGY, GREEN, HYGIENE, SOIL AND WATER, WASTE MANAGEMENT, BIOMEDICAL WASTE MANAGEMENT, E-WASTE MANAGEMENT, PLASTIC WASTE MANAGEMENT AND ACADEMIC AND ADMINISTRATIVE AUDITS TO EDUCATIONAL INSTITUTIONS AND INDUSTRIAL SECTORS AS PER THE OWN CHECKLISTS. START UP THE INTERNATIONAL ECO CLUB STUDENTS CHAPTER. OFFERING LEAD AUDITOR COURSE ON ENERGY AND ENVIRONMENT, AWARDS TO MERITORIOUS CANDIDATES.

Date of Certification: 9th August 2022 1st Surveillance Audit Due: 8th August 2023 2nd Surveillance Audit Due: 8th August 2024 Certificate Expiry: 8th August 2025

Certificate Number: 305022080903EN









Validity of this certificate is subject to annual surveillance audits to be done successfully on or before 365 days from date of the audit. (In case surveillance audit is not allowed to be conducted; this certificate shall be suspended / withdrawn).

The Validity of this certificate can be verified at www.qrocert.org

This certificate of registration remains the property of QRO Certification LLP, and shall be returned immediately upon request.

India Office : QRO Certification LLP

142, IInd Floor, Avtar Enclave, Near Paschim Vihar West Metro Station, Delhi-110063, (INDIA) Website: www.qrocert.org, E-mail: info@qrocert.org



भारत सरकार Government of India सूक्ष्म, लघु एवं मध्यम उद्यम मंत्रालय Ministry of Micro, Small and Medium Enterprises



UDYAM REGISTRATION CERTIFICATE



Our small hands to make you LARGE



UDYAM REGISTRATION NUMBER

UDYAM-TN-03-0073706

NAME OF ENTERPRISE

M/S NATURE SCIENCE FOUNDATION

TYPE OF ENTERPRISE *

MICRO

MAJOR ACTIVITY

SERVICES

SOCIAL CATEGORY OF ENTREPRENEUR

GENERAL

Name of Unit(s)

NAME OF UNIT(S)

t traces campact	Asser Campus Francy and Extraordium standyment sound			
Flat/Deor/Block No.	LIG-II,2669	Name of Premises/ Building		
Village/Tions	Gandhimannuar S.O.	Risch		

OFFICAL ADDRESS OF ENTERPRISE

Flat/Door/Block No.	LIG-II,2669	Name of Prenties/ Building	GANDHIMAA NAGAR
Village/Town	Gandhinamagar S.O	Block.	LIG-II
Road/Street/Lane	Postamodu	City	Colmbatore South
State	TAMIL NADE	District	COIMBATORE , Pin 641004
Mobile	9566777255	Email:	chairmannsfägmalLeem

DATE OF INCORPORATION / REGISTRATION OF ENTERPRISE

28/11/2017

DATE OF COMMENCEMENT OF PRODUCTION/BUSINESS

12/03/2020

NATIONAL INDUSTRY CLASSIFICATION CODE(S)

SNu.	NIC 2 Digit	NIC 4 Digit	NIC 5 Digit	Activity	
1 69 - Legal and accounting activities		6920 - Accounting, bookkeeping and auditing activities; tax consultancy	69201 - Accounting, bookkeeping and auditing activities	Services	
2	85 - Education	8542 - Cultural education	85420 - Cultural education	Services	
3	85 - Education	8549 - Other education n.e.c.	85499 - Other educational services n.e.c.	Services	

DATE OF UDYAM REGISTRATION

26/02/2022

Disclaimer: This is computer generated statement, no signature required. Printed from https://dalyaningsiteation.gov.in & Date of printing - 26/02/2022

For any assistance, you may contact:

1. District Industries Centre: COIMBATORE (TAMIL NADU)

2. MSME-DI: CHENNAI (TAMIL NADU)

Visit : www.msme.gov.in ; www.domsme.gov.in ; www.champions.gov.in







In case of graduation (upward/reverse) of status of an enterprise, the benefit of the Government Schemes will be availed as per the provisions of Notification No. S.O. 2119(E) dated 26.06.2020 inseed by the Mio MSME.



Your Unique Id: TN/2018/0187711



PROCEEDINGS OF THE COMMISSIONER OF INCOMETAX (EXEMPTIONS), III FLOOR, ANNEXE BLDG, NO.121, MAHATMA GANDHI SALAI, CHENNAI-34

Present : G.M.DOSS, I.R.S

Commissioner of Income Tax (Exemptions)

" URNo. AACTN7857J/05/18-19/T-1105

Dated:03/09/2018

Sub. Registration u/s. 12AA of the Income tax Act 1961 - in the case of

"Nature Science Foundation"

LIG-II, 2669, Gandhimaa Nagar, Peelamedu, Coimbatore - 641 004.

Ref Application in form 10 A tried on 28/03/2018

ORDER UNDER SECTION 12AA OF THE INCOME TAX ACT 1961.

- The above Trust/Society/Association/ Company/ others/, bearing PAN AACTN7857J was constituted by Trust Deed / Memorandum of Association dated 29/11/2017 registered with Sub-Registrar's Office/ Registrar of Societies/Registrar of Companies/others on 29/11/2017.
- The Trust Deed / Memorandum of Association has subsequently been amended / modified / altered by a Codicil /
 Supplementary Deed / Amendment Deed / Alteration to Memorandum of Association/others dated <u>XX/XX</u> duly registered on <u>XX/XX</u>.
- The above TRUST filed an application seeking Registration u/s 12 AA of the Income tax Act, 1961.
- 4. On going through the objects of the <u>TRUST</u> and its proposed activities as enumerated in the <u>Trust Deed I</u> <u>Memorandum of Association</u>, I am satisfied about the genuineness of the <u>TRUST</u> as on date.
- 5. The application has been entered at <u>SI.No.1105</u> maintained in this office. The above <u>Truss</u> is accordingly registered as a <u>PUBLIC CHARITABLE TRUST</u> u/s 12 AA of the Income Tax Act, 1961 with effect from <u>29/11/2017</u>.
- It is hereby clarified that the Registration so given to the Trust/Institution is not absolute. Subsequently, if it is found that the activities of the Trust/Institution are not genuine or are not being carried out in accordance with the objects and clauses of the Trust Deed / Memorandum of Association submitted at the time of registration or modified with the approval of the Commissioner of Income-tax (Exemptions), Chennal or there is a violation of the provisions of Saction 13, the Registration so granted shall be cancelled as provided u/s 12 AA (3) or 12AA(4) of the Income Tax Act. Further, this approval is also subject to the Trust/Society/Association/Company/ Others/ complying to the provisions of the provisions to sec 2(15) of the Income Tax Act 1961.
- 7. Granting of Registration u/s 12AA does not confer any automatic exemption of income from taxation. The Trust/Institution should conform to the parameters laid down in Sections 11, 12, 13 and 115 BBC of the LT. Act. 1961, to claim exemption of its income on year to year basis before the Assessing Officer.

** This Unique Registration No. URNo. AACTN7857J/05/18-19/T-1105 Should be mentioned in

all your future correspondence.

(G.M.DOSS, I.R.S)

Commissioner of Income-tax(Exemptions), Chennal.

Copy to:

The Assessee.

2 The ACIT(Exemptions), Coimbatore Circle.

3. Office Copy.

//CERTIFIED TRUE COPY//

(N SRINIVASA RAO)

Asst. Commissioner of Income-tax (H.Qrs)(Exemptions).

Chennal.



GOVERNMENT OF INDIA INCOMETAX DEPARTMENT

OFFICE OF THE COMMISSIONER OF INCOME TAX (EXEMPTIONS) Azyakar Bhawan, Annexe III Floor, 121 M.G. Road, Chennal 600 034

URNo. AACTN7857J/05/18-19/T-1105/80G

Date: 10.04.2019

Name of the Trust-/Society

: NATURE SCIENCE FOUNDATION

/Company/Institution

: LIG II 2669, GANDHIMAA NAGAR, PEELAMEDU,

COIMBATORE - 641 004

PAN

Address

: AACTN7857J

Date of Application

: 12.11.2018

APPROVAL UNDER SECTION 80G(5)(vi) OF THE INCOME TAX ACT, 1961

The aforesaid Trust-/Society/Company/Institution has been registered u/s.12AA of the Income Tax Act with effect from 29.11.2017 vide AACTN7857J/05/18-19/T-1105 dated 03.09.2018. It is certified that donation made to NATURE SCIENCE FOUNDATION at LIG II 2669, GANDHIMAA NAGAR, PEELAMEDU, COIMBATORE - 641 004 shall qualify for deduction u/s 80G(5)(vi) of the Income Tax Act, 1961, subject to the fulfillment of conditions laid down in clauses [i] to [v] of sub-section (5) of section 80G of the I.T Act, 1961.

- This approval shall be valid in perpetuity with effect from A.Y. 2019-20 unless specifically withdrawn. The details and validity of the certificate is available @ office.incometaxindia.gov.in
- The Return of Income along with the Income & Expenditure Account, Receipts and Payments Account and Balance Sheet should be submitted annually to the Assessing Officer having jurisdiction
- No change in the Trust Deed/Memorandum of Association shall be effected without the prior approval of the undersigned i.e. Commissioner of Income Tax (Exemptions), Chennai.
- Every receipt issued to a donor shall bear the Unique Registration Number Le. URNo. AACTN7857J/05/18-19/T-1105/80G and date of this order i.e. 10.04,2019.
- Under the provisions of section 80G(5)(i)(a), the institution/fund registered u/s 12A u/s 12AA(1)(b) or approved u/s 10(23C), 10(23C)(vi)(via), etc., shall have to maintain separate books of accounts in respect of any business activity carried on and shall intimate this office within one month about commencement of such activity.

(G.M.DOSS, LR.5)

Commissioner of Income Tax (Exemptions) Chennai

Copy to:

The applicant

2. Guard File

3. The DCIT(Exemptions) Coimbatore Circle

//Certified True Copy//

(N. SRINIVASA RAO)

Assistant Commissioner of Income-tax (H. qrs) (Exemptions), Chennal

FORM NO. 10AC

(See rule 17A/11AA/2C) Order for registration

1	PAN	AACTN7857J		
2	Name	NATURE SCIENCE FOUNDATION		
2a	Address			
	Flat/Door/Building	LIG-II, 2669		
	Name of premises/Building/Village	GANDHIMAA NAGAR		
	Road/Street/Post Office	Coimbatore South		
	Area/Locality	COIMBATORE		
	Town/City/District	Gandhimaanagar S.O		
	State	Tamil Nadu		
	Country	INDIA		
	Pin Code Zip Code	641004		
3	Document Identification Number	AACTN7857JE2021501		
4	Application Number	739995830271021		
5	Unique Registration Number	AACTN7857JE20215		
6	Section/sub-section/clause/sub-clause/proviso in which registration is being granted	01-Sub clause (i) of clause (ac) of sub -section (1) of section 12A		
7	Date of registration	03-11-2021		
8	Assessment year or years for which the trust or institution is registered From AY 2022-23 to AY 2			
9	Order for registration:			
	a. After considering the application of the applicant and the material available on record, the applicant is hereby granted registration with effect from the assessment year mentioned at serial no 8 above subject to the conditions mentioned in row number 10.			
	b. The taxability, or otherwise, of the income of the applicant would be separately considered as per the provisions of the Income Tax Act, 1961.			
	c. This order is liable to be withdrawn by the prescribed authority if it is subsequently found that the activities of the applicant are not genuine or if they are not carried out in accordance with all or any of the conditions subject to which it is granted, if it is found that the applicant has obtained the registration by fraud or misrepresentation of facts or it is found that the assessee has violated any condition prescribed in the Income Tax Act, 1961.			
10	Conditions subject to which registration is being granted			
	The registration is granted subject to the following conditions:-			

- o. This certificate cannot be used as a basis for claiming non-deduction of tax at source in respect of investments etc. relating to the Trust/Institution.
- p. All the Public Money so received including for Corpus or any contribution shall be routed through a Bank Account whose number shall be communicated to Office of the Jurisdictional Commissioner of Income Tax.
- q. The applicant shall comply with the provisions of the Income Tax Act. 1961 read with the Income Tax Rules, 1962.
- r. The registration and the Unique registration number has been instantly granted and if, at any point of time, it is noticed that form for registration has not been duly filled in by not providing, fully or partly, or by providing false or incorrect information or documents required to be provided under sub-rule (1) or (2) of rule 17A or by not complying with the requirements of sub-rule (3) or (4) of the said rule, the registration and Unique Registration Number (URN), shall be cancelled and the registration and URN shall be deemed to have never been granted or issued.

Name and Designation of the Registration Granting Authority

Principal Commissioner of Income Tax/ Commissioner of Income Tax



Certificates of Energy Auditors

- 1. ISO Environment Management System (14001:2015) of Mrs. S. Rajalakshmi, Founder & Chairman of NSF.
- 2. Indian Green Building Council (IGBC AP) Accredited Professional of Dr. B. Mythili Gnanamangai, Vice-Chairman of NSF.
- 3. Associated Chambers of Commerce and Industry of India (ASSOCHAM), of Dr. B. Mythili Gnanamangai, and Board of Directors (North Zone) of NSF.
- 4. Bureau of Energy Efficiency (BEE), LEED AP and GRIHA Certificates of Er. D. Dinesh Kumar, Energy Auditor of NSF.
- 5. ISO Energy Management System (50001:2018) of Dr. D. Vinoth Kumar, Joint Director of NSF





Certificate of Training

TNV hereby certifies that

S. Rajalakshmi

has successfully completed the 5 days

Auditor / Lead Auditor Training Course which meets the training requirements of the Exemplar Global and has been declared as competent in the following competency units

- EM: Environmental Management System
 - AU: Management Systems Auditing
- TL: Leading Management Systems Audit Teams

ISO 14001:2015

Issue Date: 17th Jun. 2021 Training Date: 20th to 24th May. 2021 Certificate Number: 2106170721010105

> Authorised Signatory (Pragyesh Singh)

This course is certified by Exemplar Global vide registration number. TN006666

Note: The course conforms to the principles and practice systems for compliance with standards. This certificate removed in this certificate is recognized by Exemplar Global please write to Mail: info@isoindia.







BUREAU OF ENERGY EFFICIENCY

Examination Registration No. : EA-14056 Serial Number: 9176

Certificate Registration No. : 9176



2010

Certificate For Certified Energy Manager

This is to certify that Mr./Mrs./Ms.	Dinesh Kumar D
- 2002年1月 - 1月 - 1202年	who has passed the National
Examination for certification of energy manager	held in the month of October 2011 is
qualified as certified energy manager subject to	the provisions of Bureau of Energy Efficiency
(Certification Procedures for Energy Managers) R	egulations, 2010.

This certificate shall be valid for five years with effect from the date of award of this certificate and shall be renewable subject to attending the prescribed refresher training course once in every five years.

His /Her name has been entered in the Register of certified energy manager at Serial Number being maintained by the Bureau of Energy Efficiency under the aforesaid regulations.

Mr/Mrs/Ms. Dinesh Kumar D is deemed to have qualified for appointment or designation as energy manager under clause (/) of Section 14 of the Energy Conservation Act, 2001 (Act No.52 of 2001).

9/2

Digitally Signed: RAKESH KUMAR RAI Sun Mar 01 10:58:55 IST 2020

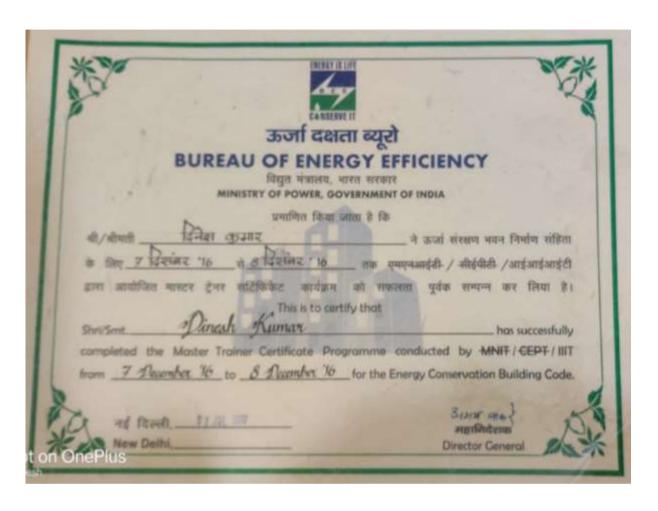
Secretary, BEE New Delhi

Secretary Bureau of Energy Efficiency New Delhi

Dates of attending the refresher course	Secretary's Signature	Dates of attending the refresher course	Secretary's Signature
22.12.2019	Our		









MANAGEMENT PVT





Certificate of Successful Attainment

This is to certify that

DR. D. VINOTH KUMAR

HAS SUCCESSFULLY COMPLETED THE FIVE DAYS (40 HOURS)

LEAD AUDITOR COURSE

BY PASSING THE WRITTEN EXAMINATION BASED ON

ISO 50001:2018

ENERGY MANAGEMENT SYSTEMS

Examination Date: 15/07/2022 Certificate issue Date: 22/07/2022

Certificate registration number: QCS/TR/C/0056
Total Course duration: 40 hours CPD Credits Earned: 32

Remarks: Roughly one hour of study time equals to 1 CPD Credit.

This certificate can be validated online from the industry wide Global Professional Register at www.gcspl.com.

Partha Bagchi (Managing Director)

QCS MANAGEMENT PVT LTD

Accredited by "CPD Accreditation Office UK"

H.O: 37E/1(310) 2ND STREET, MODERN PARK, SANTOSHPUR,
KOLKATA-700075, WEST BENGAL, INDIA

BRANCHES: INDONESIA, BANGLADESH, QATAR, SAUDI ARABIA,
TURKEY, UAE

WHATTS APP: +918697724963/+918902447427, EMAIL:info@qcspl.com, WEB: www.gcspl.com

